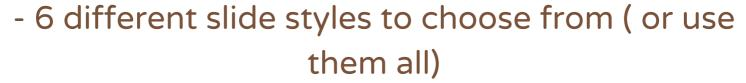
Thankyou for purchasing our



specimen slides

This pack contains



-3 pages of specimen / insect specimen images for you to use in your slides totalling around 42, unless you choose to use REAL SPECIMEN-leafs,dried flowers,insect wings,moss,etc

Dont forget to check out the instruction page

PLUS BONUS

-10x vintage specimen posters to use as display with your slides, -on your nature classroom display shelfs, these are different sizes - simply print, laminate for best results and cut out each poster to hang on your walls, add to your nature baskets or nature study units.

We would love to see how you use our products, feel free to tag us over on instagram @embracethewildling






specimen card style 1





specimen card style 2






specimen card style 3



specimen card style 4





specimen card style 5



specimen card style 6

print on normal A4 paper, glossy paper or cardstock - CHOOSE and cut out each specimen you would like to add to your slide, TIP: print 2 sets of the images you want, cut them out and glue them back to back. TIP TIP: Get your child outside collecting their own real specimens to add





specimens you can add to your slides or use real ones



specimens you can add to your slides or add real ones















specimens you can add to your slides or use real ones

