## WildSchool 32X Nature Hunt Cards

These Nature Treasure Hunt flashcards are a fun way for students/child to work collaboratively in nature while learning useful nouns and adjectives. Get kids outside exploring, observing and wondering amongst nature. Reggio Emilia Inspired

Activity idea 1 - Students randomly choose a card and race each other to find or take a photo of something in nature representing the adjective or noun.

Activity idea 2 - Punch holes in corner and Add cards to a key ring to create a travel flashcard book. Take book and a nature observing journal on your class bushwalk and get children to make a list of everything they can find for each flash card. You can even get them to draw it.

<u>Ix</u> nature inspired BOOKMARK


1x worm/nature find measurement rule (this ruler is designed to get kids measuring the things they find in nature, you can get them to record the measurements in a nature journal, let them embrace their wild side and find worms to measure.

2x colour in the mats using colours found in nature (petal, leaves, seeds etc)



www.barefootchild.info (O)@embracethewildling







"May | grow so tall and bright. so free and wild. so brave and vibrant that when you see me standing you think I am



## **BONUS:**

1x Nature inspired bookmark and 1x worm and other nature finds your child wants to measure ruler



pebble



leaf



feather




fluffy



flower



stick



pink



green




rough




blue



smooth



crooked



hard



soft



fungi




moss



yellow



insect



something man-made



Wooden sign



pattern in nature



Shape in nature




metal sign



bird nest




curly




dead



hole



random



something that flys



scented

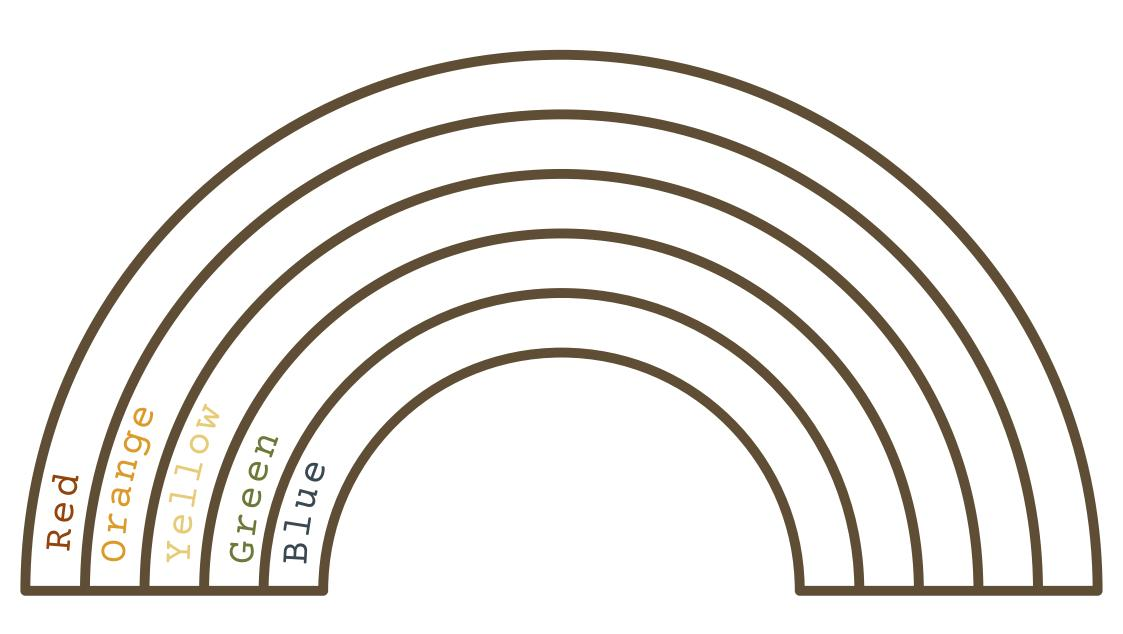


funny




spikey

Can you colour this rainbow in using the colours from things you find in nature?



Can you colour this flower in using the colours from things you find in nature?



Cut out around white border to form your mat, get your child to place the correct animal badges in the correct spot

What animals will I find in the garden?

YES

VО

cut out each circle, get your child to play the correct image on the correct spot on the mat

