(REATIVE ARTS ANGUAGE MATH SCIENCE

Thankyou for purchasing our mini







ABOUT U

Hi, i'm a home-schooling mum to three wildlings following a natural learning philosophy while trying to live a more nature connected life on a small island. In my spare time I enjoy creating nature inspired learning resources using watercolours and real photographs inspired from our adventures.

FOLLOW US AND GET SOME FREEBIES



@embracethewildling



4x mini flash cards

- anatomy of a sunflower
- life cycle of a sunflower
- quick facts about a sunflower
- biography of Vincent Van Gogh (famous sunflower artist)

1x bookmark

1x information fact sheet of Vincent Van Goghs famous "sunflowers art"

1x diy sunflower pot activity (instructions on the page)

1x paint your own sunflower art like Vincent Van Gogh

-(2x mini flash cards of his paintings to copy from)

2x sunflower puzzles (comes in count to 1-10 or x2 tables for the older kids)

4x match the other halve flash cards

6x clip the correct number flash cards (also included is math +-x= leaves for the older kids)

12x family fluency reading flash cards

1x anatomy of a sunflower POSTER A4 size

- small to big cut and arrange worksheet
- 1x symmetry drawing worksheet
- 1x sunflower colouring page

worksheets











- 1x sunflower acrostic poem worksheet
- 1x my sunflower reflection report worksheet

Barefaat Child

Instructions are on each page

All page to be printed on A4 size paper, print page 2 to 18 landscape, 19=28 portrait (thick card stock work best for flash cards





28 PAGES

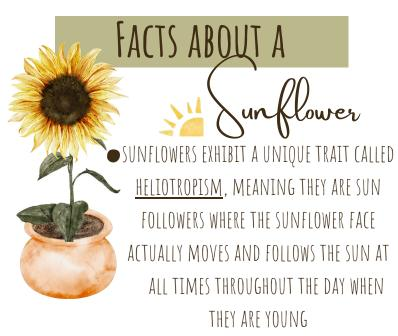
we have created this pack for children of multiple ages. preschool to year 6, is most suited, flash cards

and posters any age

GREAT FOR MORNING BASKETS







SUNFLOWERS ARE BEE MAGNETS EACH

FLOWER HEAD PRODUCES A LARGE VOLUME OF

POLLEN AND NECTAR THAT LURES IN BEES

AND OTHER POLLINATORS

 YOU MIGHT THINK EACH SUNFLOWER IS JUST A SINGLE BLOOM, BUT EACH FLOWERHEAD IS ACTUALLY MADE UP OF UP TO TWO THOUSAND FLORETS (TINY FLOWERS)



Bookmark



***----**

VINCENT VAN GOGH unflowers At



VINCENT VAN GOGH IS ONE OF THE WORLD'S MOST FAMOUS DUTCH PAINTERS. HE STARTED PAINTING AT AGE 27. VINCENT VAN GOGH PAINTED A TOTAL OF 11 ARTWORKS FEATURING SUNFLOWERS. THIS COLLECTION OF ARTWORKS PAINTED BETWEEN 1888 - 1889 ARE KNOW AS "THE SUNFLOWERS" - COMPRISED OF 2 SERIES THE PARIS AND THE ARLES COLLECTIONS. HE WAS 31 YEARS OID WHEN HE SADIY DIED

Sunflowers Collection By Vincent Van Gogh The Arles sunflowers

The Paris sunflowers



THE FIRST SET OF FOUR SUNFLOWER PAINTINGS IS KNOWN AS <u>THE</u> PARIS SUNFLOWERS. THESE WERE CREATED WHEN THE ARTIST LIVED WITH HIS BROTHER THEO IN THE CITY OF LIGHT, AHEAD OF MOVING TO ARLES IN THE SOUTH OF FRANCE IN 1888. THE PARIS SERIES PRESENTS THE FLOWERS LYING ON THE GROUND.

THE FAMOUS SUNFLOWERS COLLECTION IS COMPRISED OF TWO SERIES OF PAINTINGS.





THAT AUGUST, VAN GOGH BEGAN <u>THE ARLES SUNFLOWERS</u> COLLECTION WHILE RENTING FOUR ROOMS IN A YELLOW HOUSE. THE COLLECTION WAS PAINTED FOR HIS FRIEND A FRENCH POST-IMPRESSIONIST PAINTER -PAUL GAUGUIN, WHO WAS COMING TO VISIT VAN TO WORK ALONGSIDE HIM . VAN GOGH DECIDED HE WOULD DECORATE THE YELLOW HOUSE WITH PAINTINGS TO PLEASE HIS GUEST, HE PAINTED A TOTAL OF 7 SUNFLOWERS IN


THE ARLES COLLECTION.

Directions: cut out flower heads on the page below and pot, Get your child to collect sticks (to use as the stems) find the right size glass jar and sticky tape pot on the front face of it - then sit your flowers in the jar to create your sunflower pot

EXAMPLE



Directions: cut out the 2 Van Gogh artworks, set them up and get your child to paint them on a blank piece of paper, once your child paints the artworks get them to discuss what they felt while painting the sunflowers, also you can ask them what they think Vincent van Gogh felt













Cut out the ten pieces of the puzzle and then count to ten to put them in order.




Cut out the ten pieces of the puzzle and then count by 2 times tables to put them in order.




Cut out the ten pieces of the puzzle and then count to ten to put them in order.

K-----



Cut out the ten pieces of the puzzle and then count by 2 times tables to put them in order.

K-----







FLOWER















%-----






%-----




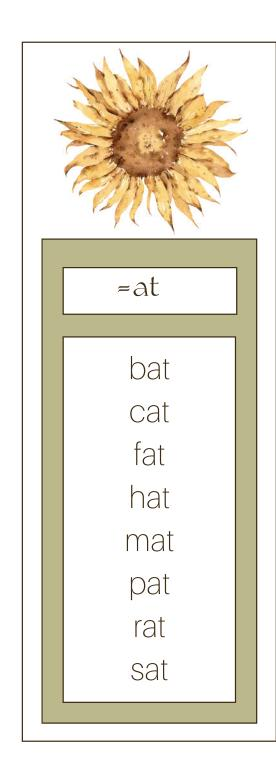


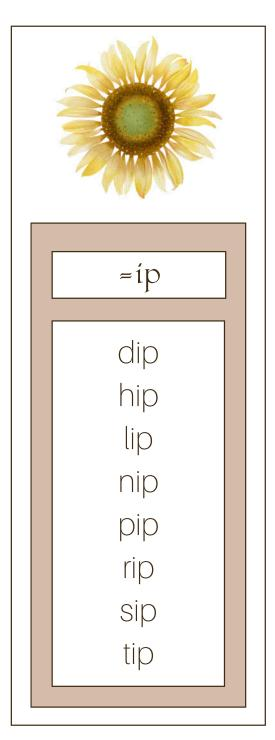
%-----

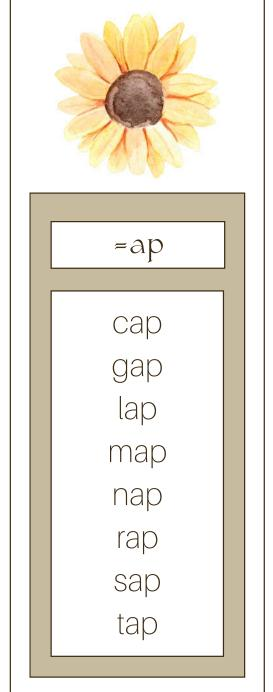


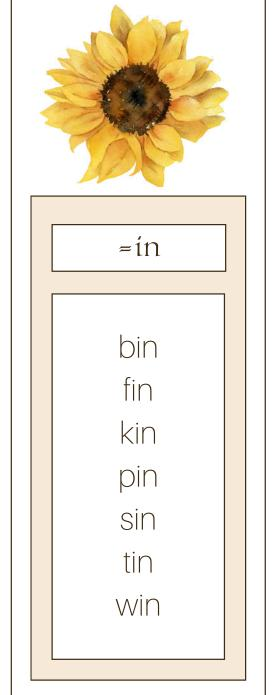















=18


big dig fig

gig

jig

pig rig

wig



=ad

bad

dad

fad

had

lad

mad

pad

sad



=ot

cot

dot

got

hot

lot

not

pot rot



=un

bun

fun

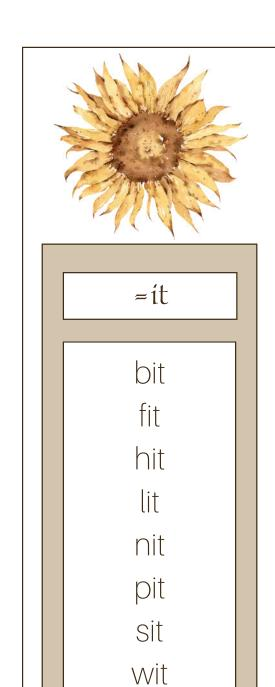
gun

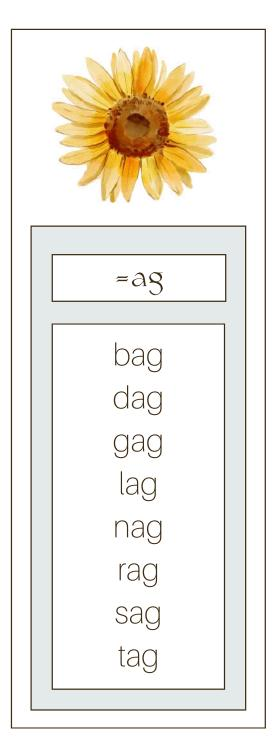
nun

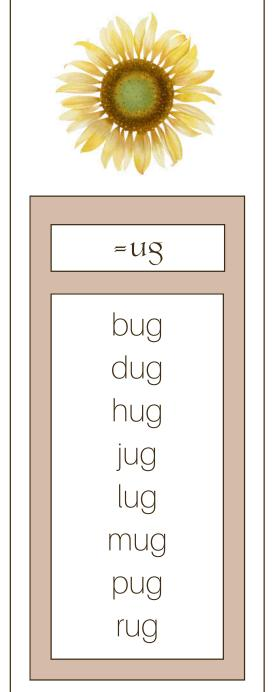
pun

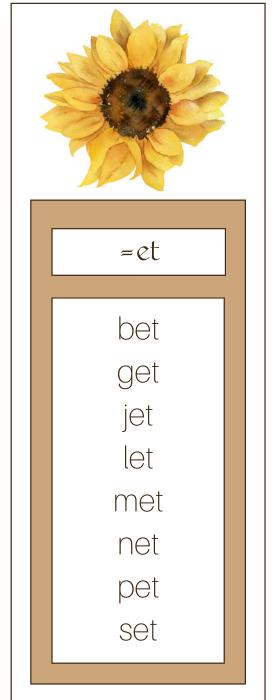
run

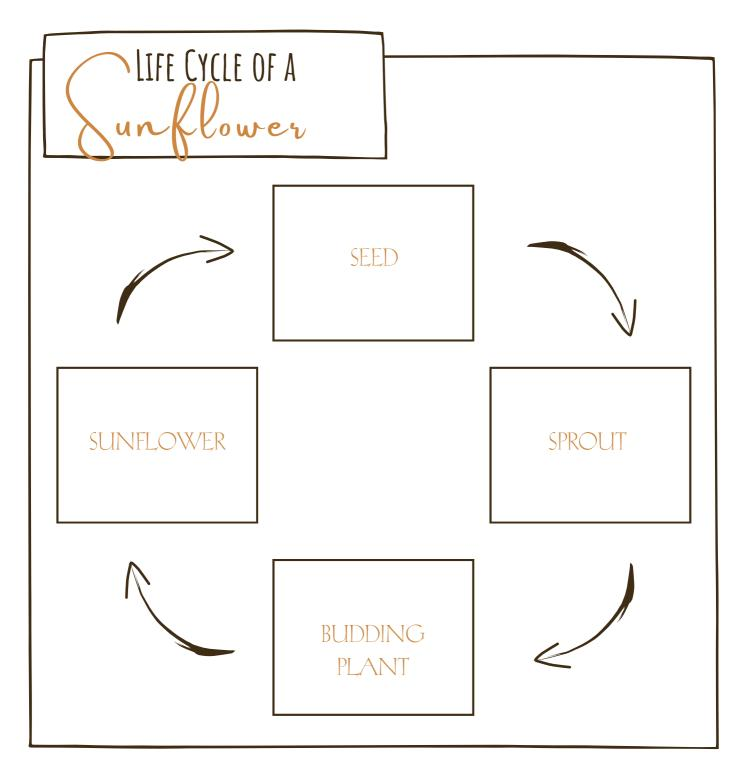
sun











Cut around the images and place in order on the lifecycle diagram above



cut & sort

SMALL TO BIG












SUNFLOWER MATCHING

Draw a line to match the number with the correct number of sunflowers




SUNFLOWER MATCHING

Draw a line to match the number with the correct number of sunflowers



ANATOMY OF A

Zunflower





DRAW AND COLOUR THE OTHER HALF OF THE SUNFLOWER TO SHOW SYMMETRY:



THE LETTER S Colour Trace Maze Draw something that starts with S Trace Write





My information reflection report on the sunflower

My favorite activity was:	I loved learning about:
Some Interesting facts I didn't k	know was
	Y