












OR

you can cut out and blue tac to the wall as are and use as posters, on invitation to play stations or in morning baskets for colour of the day activities.































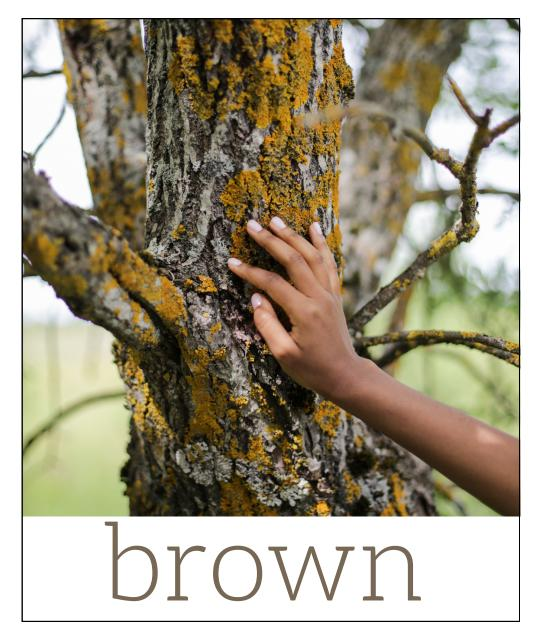





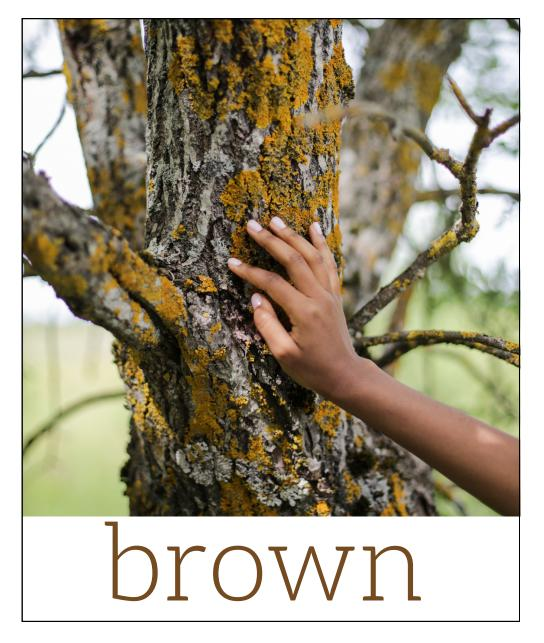





















**>----**

cut around border to form flash cards/posters if you would like to turn these into 3 part Montessori style cards simply double print and cut out white word




























cut around white borders to form POCKET flashcards - for a bonus activity you can get students to pick out a flash card and race outside to find the colour out in nature, either get them to collect, draw or take a photo of their findings